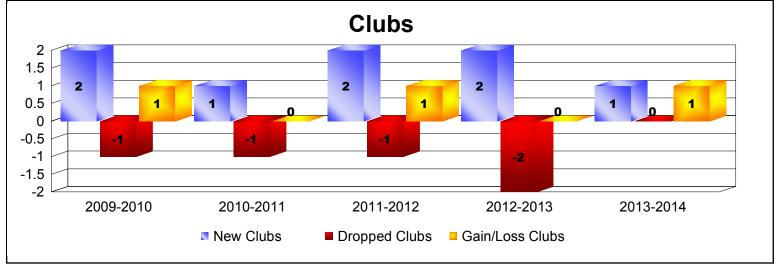
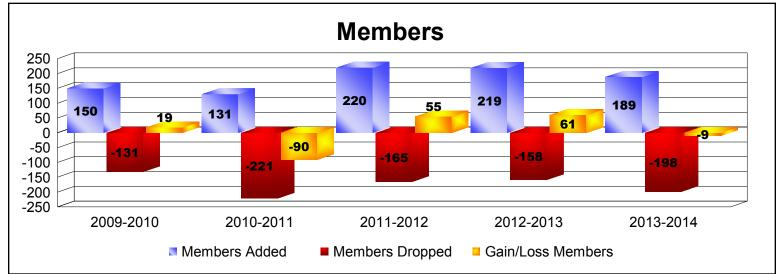
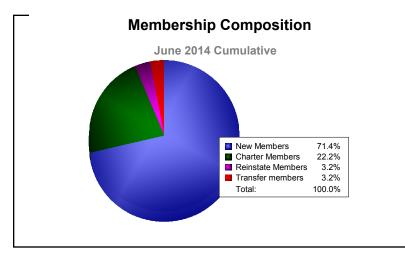
District 12 I

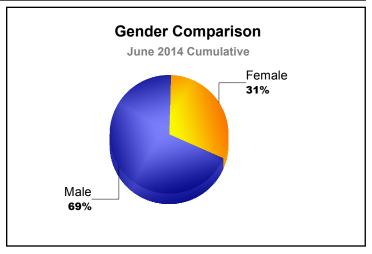
As of June 2014 Cumulative

Year	New Clubs	Dropped Clubs	Gain/ Loss Clubs	New Members	Charter Members	Reinstate Members	Transfer Members	Total Member Added	Total Members Dropped	Gain/ Loss Members
2009-2010	2	-1	1	101	46	0	3	150	-131	19
2010-2011	1	-1	0	95	27	0	9	131	-221	-90
2011-2012	2	-1	1	165	45	4	6	220	-165	55
2012-2013	2	-2	0	97	110	6	6	219	-158	61
2013-2014	1	0	1	135	42	6	6	189	-198	-9
Average	2	-1	1	119	54	3	6	182	-175	7









MBR0065 Page 1 of 1 9/2/2014 12:32:03PM